

TRAPEZE COLLECTION Double chandelier



811-NC-04

12 LIGHTS TYPE E14 MAX 42W

Two layered chandelier.

FINISH

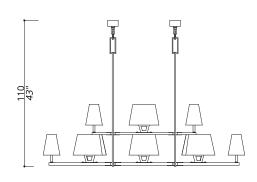
Structure in L_57 (white finish); details and connection box in F_31 (polished nickel finish).

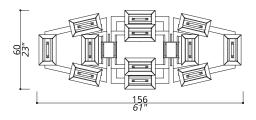
SHADE DIMENSIONS

cm. W24 x D.14 x H.17

SHADE FABRIC

TS04 (white chinette)





NOTES



TRAPEZE COLLECTION Double chandelier



811-BB-24

12 LIGHTS TYPE E14 MAX 42W

Two layered chandelier.

FINISH

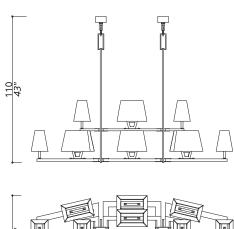
Structure and connection box in F_13 (burnished brass finish); details in F_10 (natural brass).

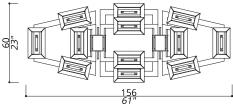
SHADE DIMENSIONS

cm. W24 x D.14 x H.17

SHADE FABRIC

TS24 (gold trevira wave)






NOTES



TRAPEZE COLLECTION

Chandelier



812-NC-04

8 LIGHTS TYPE E14 MAX 42W

Composition of 3 modules.

FINISH

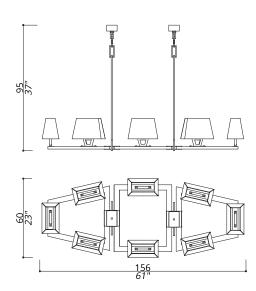
Structure in L_57 (white finish); details and connection box in F_31 (polished nickel finish).

SHADE DIMENSIONS

cm. W24 x D.14 x H.17

SHADE FABRIC

TS04 (white chinette)



NOTES



TRAPEZE COLLECTION

Chandelier



812-BB-24

8 LIGHTS TYPE E14 MAX 42W

Composition of 3 modules.

FINISH

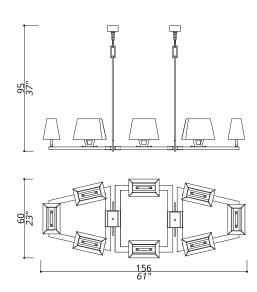
Structure and connection box in F_13 (burnished brass finish); details in F_10 (natural brass).

SHADE DIMENSIONS

cm. W24 x D.14 x H.17

SHADE FABRIC

TS24 (gold trevira wave)



NOTES



TRAPEZE COLLECTION

Linear chandelier



813-NC-04

10 LIGHTS TYPE E14 MAX 42W

Composition of 4 modules.

FINISH

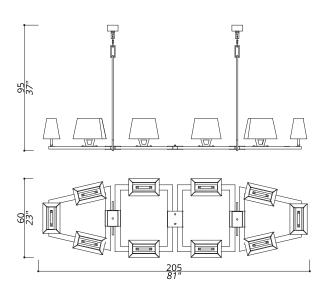
Structure in L_57 (white finish); details and connection box in F_31 (polished nickel finish).

SHADE DIMENSIONS

cm. W24 x D.14 x H.17

SHADE FABRIC

TS04 (white chinette)



NOTES



TRAPEZE COLLECTION Linear chandelier



813-BB-24

10 LIGHTS TYPE E14 MAX 42W

Composition of 4 modules.

FINISH

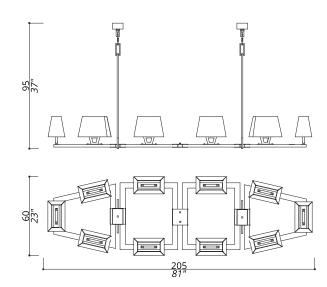
Structure and connection box in F_13 (burnished brass finish); details in F_10 (natural brass).

SHADE DIMENSIONS

cm. W24 x D.14 x H.17

SHADE FABRIC

TS24 (gold trevira wave)



NOTES